

Jack C. Richards Carlos Barbisan with Chuck Sandy





Language focus

A Jenny and Paulo meet. Listen and practice.

Jenny Hi. I'm Jenny.

What's your name?

Paulo My name is Paulo.

Jenny Nice to meet you, Paulo.

What's your name? What's your name? My name is Paulo. I'm Jenny. What's = What is I'm = I am



B Complete the conversations. Listen and check. Then practice.

1.	Jenny	What's _	your	(you / your) name?
	Sandra		(My/	Your) name is Sandra.

2.	Yoshi	Hello.	(I'm / You) Yoshi.
	Paulo	Nice to meet	(you / your), Yoshi.

3	Nicole	I'm Nicole.	(Is / What's) your name?
٠.	T		name is Tyler.

4	Sandra	Hi. My	(nice / name) is Sandra.
	•		(My / I'm) Yoshi. Nice to meet you
			(My / I'm) Yoshi, Nice to meet you

3 Speaking

introduce yourself to three classmates.

You Hello. I'm What's your name?

Classmate My name is

You Nice to meet you,

Classmate Nice to meet you, too.

C Complete the conversations Then practice. Hi, Wendy. Nice to How are you? Not bad	meet you, Ethan. 🗹 What's your name?
First day of school	Second day of school
Wendy Hi. I'm Wendy. Whendy Ethan My name is Ethan Wendy	. Wendy Hello, Ethan
Listening A What's next? Listen and chec	k (✓) the correct response.
 ☐ Great, thanks. ☑ I'm Joseph. 	4. ☐ Not too good. ☐ Nice to meet you.

 ☐ Great, thanks. ☑ I'm Joseph. 	4. □ Not too good.□ Nice to meet you.
 ☐ Thank you. ☐ Good morning. 	5. ☐ Hello, Dan. Sorry I'm lat ☐ How about you?
 ☐ Fine, thanks. ☐ My name is Jennifer. 	6. ☐ Good evening, Elizabeth.☐ Nice to meet you, too.

B Now listen to the complete conversations. Check your answers.



Names

1 Vocabulary

A Listen to these common American names. Then practice.

Girls' names			Boys' names		
Annie Elizabeth Emma Hannah	Kaitlyn	Olivia Samantha Sophia		Matthew Michael Ryan	Tyler William Zachary

B Listen to the alphabet. Then practice.

Aa Bb Cc Dd Ee Ff Gg Hh Ii Jj Kk Ll Mm Nn Oo Pp Qq Rr Ss Tt Uu Vv Ww Xx Yy Zz

C How do these students spell their names? Listen and write the names. Then practice.



2 Pronunciation Syllables

A Study the pronunciation chart. Then listen and practice.

1 syllable	2 syllables	3 syllables
John .	An nie	Za cha ry

B Listen to these names. How many syllables do they have?


1. Samantha 3 2. Jack ___ 3. Ethan ___ 4. Madison ___ 5. David ___

What's your name?

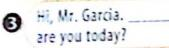


Kevin and Megan introduce themselves. Listen and write True o Then correct the false statements.	r False.
1. Megan is a new student, True.	
2. Kevin's last name is Bartelsman.	and delication to the second
3. Megan's first name is Jones.	
4. Megan's nickname is Peg	
5. Kevin's nickname is Kev.	
What do you think? Write I agree or I disagree (don't agree).	
1. Nicknames are cool	
2. I like my name.	
3. My name is easy to spell.	
4. My friend's name is easy to spell.	
	Write
	Write
First name Last name Nickname	Write
First name Last name Nickname School	Write
First name Last name Nickname School How are you today? I like	
Complete the chart. First name Last name Nickname School How are you today? I like	
First name Last name Nickname School How are you today? I like Write about yourself to your new e-pal. Use the chart in Part A to he	
Last name Nickname School How are you today? I like	
First name Last name Nickname School How are you today? I like Write about yourself to your new e-pal. Use the chart in Part A to he	
First name Last name Nickname School How are you today? I like Write about yourself to your new e-pal. Use the chart in Part A to he	
First name Last name Nickname School How are you today? I like Write about yourself to your new e-pal. Use the chart in Part A to he	










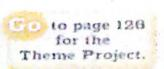




William

D Circle the word in each box that is different. Then complete the message with the colored letter from that word.

Hello.) Good night. Bye. Good-bye.	Good morning. Good-bye. Good afternoon. Good evening.	Not bad. Great. Thank you. Fine.	David John Annie Willian
5 e	y	7	



Birthdays

Numbers 0-20

A Listen to the numbers. Then practice.

- o zero (oh)
- 5 five
- 10 ten
- 15 fifteen
- 18 eighteen

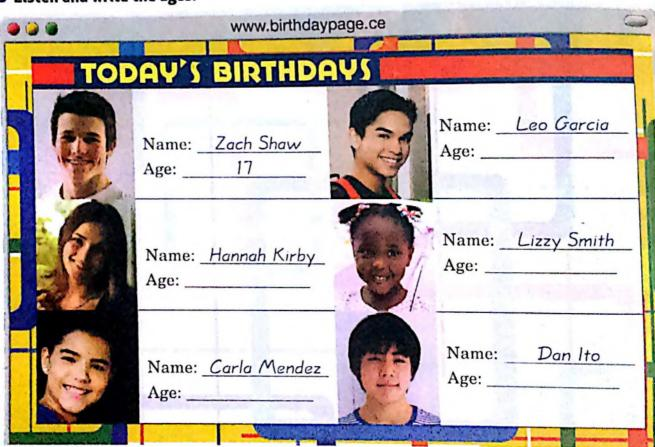
- ne one
- 6 six
- 11 eleven
- 16 sixteen
- 19 nineteen

- 2 two
- seven
- 12 twelve
- 17 seventeen
- 20 twenty

- three
- 8 eight
- 13) thirteen

- four
- 9 nine
- 14 fourteen

B Listen and write the ages:



C Look at Part B. Write words for the ages.

- 1. Zach is _____seventeen . 2. Hannah is ______
- 3. Lizzy is ______.
- 4. Carla and Dan are _____.
- 5. Leo is ______.